

2 Circle the correct Key Word.

- a Nina is my neighbor / feather. She lives next to me!
- **b** This T-shirt is small for you. You **save / grow** quickly!
- c When I run, I save / breathe fast.
- d My favorite birds are parrots. I love their colorful neighbors / feathers.
- e I can grow / catch a ball. Can you?
- **f** A firefighter can **breathe** / **save** people from a fire.

Pre-reading

- 3 Read the title and look at the pictures on pages 5–9. Circle your predictions.
 - I How many children are looking for an animal? **a** two **b** three **c** four
 - 2 Where does the animal live? **a** in the ground **b** in a tree **c** in water
 - 3 What animal do the children catch? a a fish b a dog c something else
- 🙆 <u> Listen</u> and read.

4 Unit I What is in my neighborhood?

CAMBRIDGE

Cambridge University Press 978-1-108-86099-4 — Cambridge Primary Reading Anthologies Level 2 Student's Book with Online Audio Series: Cambridge Primary Reading Anthologies Excerpt <u>More Information</u>

The Walking Fish

By Kim Milne • Illustrated by José de Santiago Torices

Mateo and Carmen are friends. They love playing in their neighborhood. It has lots of canals. Today, they are looking for tadpoles, or baby frogs. "I can't see any tadpoles here!" says Carmen. "Keep looking," says Mateo. Suddenly, Carmen says, "Look! There's something moving over there!" Mateo gets his net. He catches something and puts it into a bucket of water. "What is it?" asks Carmen. "I don't know," says Mateo. "But look! It's amazing! Let's take it home."

5

CAMBRIDGE

Cambridge University Press 978-1-108-86099-4 — Cambridge Primary Reading Anthologies Level 2 Student's Book with Online Audio Series: Cambridge Primary Reading Anthologies Excerpt <u>More Information</u>

When they get home, Mateo's dad is in the garden.

"Dad! Look!" says Mateo.

His dad looks in the bucket and smiles.

"It's an axolotl!"

"What's that?" Carmen asks.

"It's a type of salamander.

It's also called a 'walking fish.'"

They look at it again.

"It only has three legs!"

"But don't worry," Dad says, "the leg will grow back again."

"It can grow a new leg?" asks Carmen, surprised.

"Yes, it can! It takes about 40 days."

Mateo's grandmother walks into the garden.

"Look Grandma, an axolotl!"

Grandma looks in the bucket and smiles.

"Ah! We call that a 'water dog' ...

long, long ago, a delicious meal

for an Aztec princess!"

"A water dog!" says Mateo.

6

Mateo's neighbors hear about the axolotl. They want to see it.

"Look, it's smiling," says a neighbor.

"What is on its head? They look like **feathers**," says another neighbor.

"They're not feathers. They help it breathe," Mateo's dad tells him.

"Can I touch it?" asks a young boy.

"No! It's not a toy," says Mateo.

"I think it looks like Toothless in the movie *How to Train Your Dragon*," says a girl.

"Can it really grow a new leg?" asks an old woman.

All the neighbors love Mateo's new pet.



CAMBRIDGE

Cambridge University Press 978-1-108-86099-4 — Cambridge Primary Reading Anthologies Level 2 Student's Book with Online Audio Series: Cambridge Primary Reading Anthologies Excerpt

More Information



Later that day, a man wearing a white lab coat arrives at Mateo's house. Mateo's father opens the door.

"Hi, I'm Pablo from the university. I study axolotls."

"Is there a problem?" Mateo's father asks. He is worried.

"No, of course not," Pablo answers.

Mateo shows Pablo the axolotl.

"It's a big one," Pablo says. "Do you know that axolotls are endangered?

That means there are not many of them."

Mateo feels sad. "How can I help?" he asks.

"Let me take the axolotl back to the university. We have a special program

for axolotls there. We can take care of it.

We can help it to have babies!"

"OK," Mateo agrees. "Baby axolotls! How cute!"

"Then, let's teach your family and friends to protect the axolotls." Mateo and Pablo make a plan.

The next week in Mateo's neighborhood, it's Axolotl Day!

The neighbors decorate the street. Mateo's grandmother makes special

cookies. They are the shape of axolotls! They taste delicious.

Pablo is talking to Mateo's family and the neighbors. He's explaining how to protect the axolotl.


Mateo hears his name.

"Let's all thank Mateo. He saved an axolotl!"

Everyone is clapping.

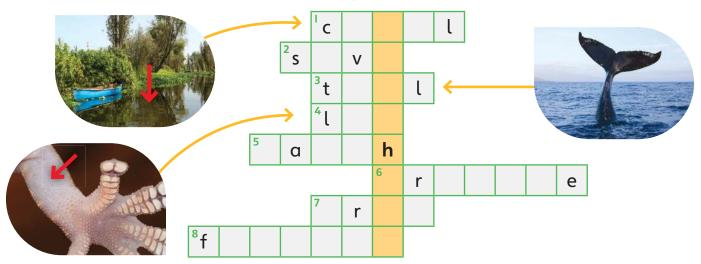
Mateo speaks up, "Thanks to Carmen, too! She helped me."

Mateo has a big smile on his face—just like the axolotl!



Key Words

Complete the puzzle with Key Words and three extra words from the text. Use the pictures and letters to help you.



What is the secret Key Word? _

Comprehension

Oircle T (true) or F (false).				
a Mateo and Carmen are frien	ds. T F			
b They are looking for baby fro	ogs. T F			
c The axolotl has two legs. T F				
d The axolotl has feathers on i	ts head. T F			
e The leg can grow back in 40	days. T F			
f Pablo takes the axolotl to sc	nool. T F			
3 Write the names.				
Write the names.Mateo Mateo and Carn	nen Mateo's grandmother Pablo			
MateoMateo and CarnaWho finds the axolotl?				
MateoMateo and CarnaWho finds the axolotl?bWho says the axolotl is "not				
MateoMateo and CarnaWho finds the axolotl?bWho says the axolotl is "notcWho studies axolotls?	a toy"?			

Fiction

Digging Deeper

5	С	omplete th	e sentences abo	ut the story.	
		babies	endangered	water dog	
	a	People ca	ll the axolotl "wo	Ilking fish" and "	•"
	b There are not many axolotls. They are				
	С	There is a	special program	to help axolotls	have
6	Μ	ark (🖌) the	e correct option.		
	I.	Mateo is s	ad when he talk	s with Pablo beco	ause
		a Pablo t	akes the axolotl	to the university.	
		b there a	ren't many axolo	otls.	
		c he can'	't save the axolot	ls.	
	2	Mateo an	d Pablo organize	Axolotl Day to .	
		a celebra	ite the axolotl.		
		b sell coo	okies.		
		c teach p	people how to pro	otect axolotls.	

Personalization

What endangered animal do you want to save? Complete the fact file. Then, draw a picture of the animal.

What is the animal?	
Where does it live?	
What does it eat?	



b a place where people live (it's smaller than a city)

c to move something so that it is not open

d the children of your son or daughter

- town Г
- 2 young
- 3 close
- 4 study
- 5 excited
- e not old
- 6 grandchildren
- f to learn

Pre-reading

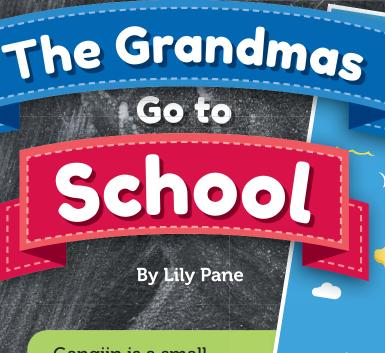
3 Look at the pictures on pages I3–I5. Circle the correct option.

- a The text is about people in South Korea / Japan / China.
- **b** The grandmas are at **home** / **school** / **work**.
- c The grandmas are with their fathers / children / grandchildren.
- d The grandmas are studying / playing / working.
- 🝊 <u>[]</u> Listen and read.

12 Unit I What is in my neighborhood?

© in this web service Cambridge University Press

More Information



Gangjin is a small town in South Korea. It's in the countryside. There are 15,696 people in Gangjin.

In Gangjin, there is a school called Daegu Elementary School. There are not many students in this school. In fact, there are only 22 students! But why?

In South Korea, there are a lot of old people in small towns in the countryside. But there are not many <mark>young</mark> people there. Most young people live in the big cities. In the cities, they can find work.

This is a big problem for Daegu Elementary School. There are very few students, so the school has to close. But nobody wants to close the school!

13