

Reinforcement worksheet I

 Ask pupils to follow the grid to find out what the eight pupils are going to do in the play. Note that they can move up, down or across, but not diagonally. Ask pupils to write the eight sentences on the back of the worksheet or in their notebooks.

Key: 2 John's going to dance. 3 Pat's going to take photos.4 Peter's going to be a monkey. 5 Tim's going to be a tree.6 Mary's going to play the guitar. 7 Sally's going to be a flower. 8 Sam's going to be the Lion King!

• Pupils match the questions and answers. They use the grid to help.

Key: a 4, b 1, c 5, d 2, e 3.

 Pupils read each speech bubble and the name of the person who says it. They complete the sentences with I'm/ we're/I'm not/we aren't.

Key: Pat – I'm not ... I'm, Peter and Sam – We aren't ... We're, Mary – I'm ... I'm not, Tom and John – We're ... We aren't.

Optional follow-up activity: Pupils work in pairs. Pupil
A chooses a person from the grid, e.g. Tom. Pupil B has to
guess who it is by asking questions e.g. Are you going to be a
flower? Are you going to sing? Pupil A can only respond
by saying Yes or No.

Reinforcement worksheet 2

 Pupils look at the pictures of four mythological beasts and spot a mistake in each one. You may want to write these clues on the board: I head, 2 body, 3 hands, 4 live. Pupils write two sentences for each: the mistake and the correct answer. Their answer must include two words from the box.

Key: I horns, 2 haven't got scales ... They've got ... human, 3 Griffins haven't got hands. They've got claws. 4 Sirens don't live in nests. They live on rocks.

• Finally, they read the clues and write the beasts.

Key: I a mermaid, 2 a dragon.

 Optional follow-up activity: Pupils choose their favourite mythological beast and write some facts about it.
 They also write why they like it and add a picture.

Extension worksheet I

 Pupils complete the sentences and questions with the correct forms of be going to. Check answers.

Key: 2 are going to be, 3 ls ... going to play, 4 aren't going to be, 5 is going to be, 6 isn't going to be, 7 isn't going to play, 8 is ... going to be, 9 ls ... going to be, 10 is going to play.

 Pupils read the sentences in Activity I again and work out the logic puzzle. As an example, show the first sentence about Carol and the X marked in the table.

Key: Jason – David, Jason's uncle – Ben, Centaur – Adam, Siren – Carol, Argonaut I – Fay, Argonaut 2 – Eve

Optional follow-up activity: In pairs, pupils imagine they are going to direct the play and decide who in their class is going to play each part. You may like to remind them that the siren can sing beautifully, the centaur is very clever and likes reading, Jason's uncle is bad and that Jason is the hero. Each pair then joins another pair to compare their choices, e.g. In our play Mary is going to be the siren because she can sing very well. Who is going to be ... in your play? Is John going to be the (uncle) in your play? Did the two groups make similar choices?

Extension worksheet 2

- Make one copy of the board game for each group of three or four pupils. The first person to reach FINISH is the winner. All pupils need a token to mark their square, e.g. an earring or an eraser. They also need a dice or a coin ('heads' means they can move two squares; 'tails' means one square). When pupils land on a square, they follow the instructions. When a pupil lands on a question or question cue, the pupil to their left asks the question for them to answer.
- Optional follow-up activity: Ask pupils to draw a 6 x 6 grid. In the first column they write questions 3, 5, 15, 19, 25, 36 from the board game. In the second column they write their own answers. Pupils form groups of four and take turns asking the other pupils those six questions and writing their answers. Finally, discuss the answers, e.g. Is anyone going to do the same thing tonight? On Sunday?

Song worksheet

 Pupils read the rap and match each underlined word with a word from the scroll that means the same thing. This then makes the original rap lyrics. They listen to the rap (Track 4) to check that they have the correct synonyms. Finally, they say the rap.

Key: 2 creatures = animals, 3 wonderful = great, 4 well-known = famous, 5 in addition = also, 6 ocean = sea, 7 terrible = bad, 8 brainy = clever, 9 human = man, 10 professor = teacher, 11 ship = boat, 12 very = really, 13 travelling = sailing, 14 began = started, 15 beautiful = lovely, 16 closer = nearer, 17 legend = myth, 18 Old = Ancient.

 Optional follow-up activity: Pupils play a game of Noughts and Crosses (Tic-tac-toe) in teams to practise the synonyms. Draw a 3 x 3 grid on the board and ask pupils to close their books. Read out sentences in any order from the song

(e.g. The professor told him all about the dangerous siren). The team repeats the sentence using a synonym (The teacher told him all about the dangerous siren). If the synonym is correct, the team can mark their symbol in the square of their choice until they have three in a row: vertically, horizontally or diagonally.

Topic worksheet

• Introduce the topic by asking the class about dragons. Do they know any films or stories with dragons? Explain that the Chinese New Year usually starts in February and from 5 February 2000 to 23 January 2001 was the Year of the Dragon. After that the next Year of the Dragon is 2012. Make one photocopy for every two pupils. Hand out the top half to Pupil A and the bottom half to Pupil B. When pupils have finished reading, put each pupil with a partner. Encourage them to take turns asking and answering the three questions on their sheet.

Key: Pupil A needs to know these answers: I Yes, they could.
2 Chinese dragons had nine children. 3 At Chinese New Year.
Pupil B needs to know these answers: I They are nice.
2 You'll have money and good luck. 3 The king's dragon had five, important people's dragons had four and poor people's dragons had three.

• Optional follow-up activity: Pupils make a poster about dragons. Ask them to draw a dragon (or add a photo) and write four interesting facts they found in the text (or on the internet). Display the posters on the wall.





Reinforcement worksheet 1

1) What are these eight friends going to do in the school play? Follow the sentences. Go up \rightarrow , down \downarrow or across $\rightarrow \leftarrow$.

START				FINISH
▼ Tom's ——	going to	going to going to		the Lion King!
John's —	s sing. Sam's be a flo		be a flower.	going to
going to	dance.	going to	play the guitar.	Sally's
going to	Pat's	Mary's	be a tree.	going to
take photos.	Peter's	going to	be a monkey.	Tim's

2	Read and match.		
1	Are you going to be a plant, Sally?	α	Yes. I'm going to be the Lion King!
2	Are you going to be the Lion King, Tim?	b	Yes. I'm going to be a flower!
3	Are you going to sing, Tom?	С	Yes. I'm going to use my camera.
4	Are you going to be an animal, Sam?	d	No. I'm going to be a tree!
5	Are you going to take photos, Pat?	е	Yes. I'm going to do two songs.
1	Write I'm, I'm not, We're or We I'm not going to act in the play. going to	aı	going to be plants.
	take photos.		going to be animals.
	Pat		Peter and Sam
	going to play the guitar, but going to sing.		dance! going to sing and going to say anything.
	Mary		Tom and John

Kid's Box Teacher's Resource Book 6 © Cambridge University Press 2015

PHOTOCOPIABLE






Reinforcement worksheet 2

1) Find and correct the mistake in each picture. Use two words from the box in each answer.


human	horns	hands	claws	feathers	scales	nest	rocks

Unicorn



Unicorns haven't got <u>feathers</u>. They've got _____!

Centaur



2 Centaurs _____skin like α _____.

Griffin



Griffins _____

Siren



- Sirens
- 2 What am I? Read the sentences and write the beast.
 - 1 I'm half woman, half fish. I've got beautiful long hair, but I haven't got legs. I've got a big fish tail with scales. What am I?
- 2 I've got the body of a lizard and scales like a fish. I've got a bat's wings and I can fly. What am I?

PHOTOCOPIABLE

© Cambridge University Press 2015 Kid's Box Teacher's Resource Book 6



Extension worksheet 1





1 Complete the sen	tences and questions	with is / is	n't / are /
aren't going to be	·•		

1	Carol isn't going to t	<u>Pe</u> (be) Jason.
2	Both the Argonauts	(be) girls.
3	a girl	(? play) Jason? No!
4	Ben and David	(be) beasts.
5	Fay	(be) one of the Argonauts.
6	The siren	(be) a boy.
7	David	(play) Jason's uncle.
8	Who Adam	(? be)? He's going to be the centaur
9	Ben	(? be) Jason? No, he isn't.
10	Who	(? play) Argonaut 2? Eve.

2 Read the sentences in Activity 1 again. Who is going to play each part in the school play? Use this table.

Parts	Adam	Ben	Carol	David	Eve	Fay
Jason						
Jason's uncle						
Centaur						
Siren						
Argonaut 1						
Argonaut 2						

Kid's Box Teacher's Resource Book 6 © Cambridge University Press 2015

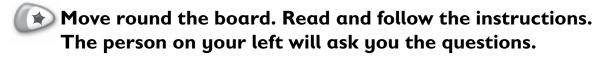
PHOTOCOPIABLE



Extension worksheet 2







40 FINISH	A dragon is going to attack you. Go back five squares.	33	What / going / do / tomorrow evening?
Has a mermaid got long or short hair?	What / going / be / when / leave / school?	Move to square 38!	going to / play sports / tomorrow?
Where do sirens live?	3	How / going / travel / school / tomorrow?	Which mythical beast has got a horn on its head?
What / going / do / tomorrow morning?	Move to square 31!	A harpy is going to steal your food. Go back three squares.	
	What time / going / get up / tomorrow?	Which beast sings beautifully?	Move to square 28!
Move to square 24!	A centaur is half man. What is the other half?	What / going / do / after school / today?	Where was the phoenix born?
The Minotaur is going to eat you. Go back two squares.	What time / going / go to bed / tonight?		A mermaid is half woman. What's the other half?
When / going / do your homework?	What / going / do / before / go to bed?	Move to square 14!	Which beast makes nests from gold?
Has a griffin got wings?		A siren is singing. Go back two squares.	What / going / do / Sunday?
START	Move to square 7!	What / going / do / tonight?	Who / going / see / this weekend?

PHOTOCOPIABLE

© Cambridge University Press 2015 Kid's Box Teacher's Resource Book 6



Song worksheet



(1) Read	the rap.	Find	words	that med	an the	same	as wo	rds	1-18	8.
Α.			_								

Myths and legends, (1) <u>tales</u> of old,	Words 1–6
Beastly tales which people told,	animals
Adventures and monsters, strange (2) <u>creatures</u> too,	great
Heroes who had (3) <u>wonderful</u> things to do.	sea
The Greeks are (4) well-known, not just for sports,	famous
But (5) in addition for Jason and the Argonauts.	also
They wrote, in their mythology,	1 stories
Of his adventures across the (6) <u>ocean</u> .	
	R
Iason's (7) terrible uncle made him look for the 'fleece'	

Special wool made of gold, so they tell us in Greece.

He had a (8) <u>brainy</u> teacher, like yours, of course!

His teacher was a centaur – half (9) <u>human</u>, half horse.

The (10) <u>professor</u> told him all about the dangerous siren

The (10) <u>professor</u> told him all about the dangerous siren Who could break his (11) <u>ship</u> on rocks round the islands. She's half woman, half bird, with feathers and wings. She sounds (12) <u>very</u> beautiful when she sings.

36

Sile sourids (12) very bedutiful when sile siligs.

The Argonauts were (13) <u>travelling</u> and before too long, They (14) <u>began</u> to hear the siren's song.

It sounded (15) <u>beautiful</u>, but they didn't go (16) <u>closer</u> 'Cos Orpheus' music was louder and clearer.

This is part of the (17) <u>legend</u> from (18) <u>Old</u> Greece

Of Jason and the Golden Fleece.

Words 13–18

myth
lovely
sailing
nearer
Ancient
started

Words 7–12

man

boat

teacher

really

clever

bad

2 Listen and check. Say the rap.

20

Kid's Box Teacher's Resource Book 6 © Cambridge University Press 2015

PHOTOCOPIABLE



Topic worksheet








Pupil A – Read about dragons. Then ask Pupil B the three questions.

In many films dragons are ugly, they kill people and they're horrible. In China, people think that dragons are nice. Did you know that the dragon is one of the 12 animals in the Chinese zodiac? If you are born in the Year of the Dragon, you will have money and good luck.

Dragons are long creatures with scales, wings and claws. Not all dragons were the same. The king's dragon had five claws. Important people had a dragon with four claws but poor people's dragons only had three claws.

You can find dragons everywhere in China, for example on the top of old buildings.

- 1 Could Chinese dragons fly?
- 2 How many children did Chinese dragons have?
- 3 When do people do a Dragon Dance







Pupil B – Read about dragons. Then ask Pupil A the three questions.

There are many myths about dragons in China. People believed that dragons could control the water and the weather. They could fly in the clouds or hide in water and they could bring rain.

Another famous myth about Chinese dragons is that there were nine types of dragon and that dragons had nine children. There are many place names in China with the word 'dragon' (for example, 'Kowloon' means 'Nine Dragons'). In China 9 is a lucky number because it is the biggest single number.

Many Chinese people don't believe in dragons today, but they often celebrate the Chinese New Year with a Dragon Dance.

- 1 Are Chinese dragons nice or horrible?
- 2 What happens if you are born in the Year of the Dragon?
- 3 How many claws did dragons have?



PHOTOCOPIABLE

© Cambridge University Press 2015

Kid's Box Teacher's Resource Book 6