Essential Grammar in Use

A self-study reference and practice book for elementary students of English

with answers

THIRD EDITION

Raymond Murphy





> CAMBRIDGE UNIVERSITY PRESS Cambridge, New York, Melbourne, Madrid, Cape Town, Singapore, São Paulo

Cambridge University Press The Edinburgh Building, Cambridge CB2 8RU, UK

www.cambridge.org
Information on this title: www.cambridge.org/9780521675802

© Cambridge University Press 2007

This publication is in copyright. Subject to statutory exception and to the provisions of relevant collective licensing agreements, no reproduction of any part may take place without the written permission of Cambridge University Press.

First published 1990 Second edition 1997 Third edition 2007

Printed and bound in Italy by Rotolito Lombarda S.p.A.

A catalogue record for this publication is available from the British Library

ISBN 978-0-521-67580-2 Essential Grammar in Use with answers

ISBN 978-0-521-67581-9 Essential Grammar in Use without answers

ISBN 978-0-521-67543-7 Essential Grammar in Use with CD-ROM

ISBN 978-0-521-67544-4 Essential Grammar in Use CD-ROM

ISBN 978-0-521-67545-1 Essential Grammar in Use Network CD-ROM

ISBN 978-3-12-5395381 Essential Grammar in Use with CD Rom Klett Paperback Edition

ISBN 978-3-12-5395367 Essential Grammar in Use Klett Paperback Edition



Contents

```
Thanks vii
To the student viii
To the teacher x
Present
 1 am/is/are
 2 am/is/are (questions)
 3 I am doing (present continuous)
 4 are you doing? (present continuous questions)
 5 I do/work/like etc. (present simple)
 6 I don't ... (present simple negative)
 7 Do you ...? (present simple questions)
 8 I am doing (present continuous) and I do (present simple)
 9 I have ... and I've got ...
Past
10 was/were
 11 worked/got/went etc. (past simple)
 12 I didn't ... Did you ...? (past simple negative and questions)
 13 I was doing (past continuous)
 14 I was doing (past continuous) and I did (past simple)
Present perfect
15 I have done (present perfect 1)
 16 I've just ... I've already ...
                                      I haven't ... yet (present perfect 2)
 17 Have you ever ...? (present perfect 3)
 18 How long have you ...? (present perfect 4)
 19 for since
                 ago
20 I have done (present perfect) and I did (past)
Passive
21 is done
                was done (passive 1)
22 is being done
                      has been done (passive 2)
Verb forms
23 be/have/do in present and past tenses
24 Regular and irregular verbs
Future
25 What are you doing tomorrow?
 26 I'm going to ...
 27 will/shall 1
28 will/shall 2
Modals, imperative etc.
29 might
30 can and could
 31 must mustn't don't need to
```

iii

```
32 should
33 I have to ...
34 Would you like ...? I'd like ...
35 Do this! Don't do that! Let's do this!
36 I used to ...
There and it
37 there is
              there are
38 there was/were there has/have been
                                              there will be
39 It ...
Auxiliary verbs
40 I am, I don't etc.
41 Have you? Are you? Don't you? etc.
42 too/either so am I / neither do I etc.
43 isn't, haven't, don't etc. (negatives)
Questions
                                 do they ... ? etc. (questions 1)
44 is it ...?
                have you ...?
45 Who saw you?
                     Who did you see? (questions 2)
46 Who is she talking to? What is it like? (questions 3)
47 What ... ? Which ... ? How ... ? (questions 4)
48 How long does it take ...?
                                I don't know what ... etc.
49 Do you know where ... ?
Reported speech
                       He told me that ...
50 She said that ...
-ing and to ...
51 work/working go/going do/doing
52 to ... (I want to do) and -ing (I enjoy doing)
53 I want you to ... I told you to ...
54 I went to the shop to ...
Go, get, do, make and have
55 go to ... go on ... go for ... go -ing
56 get
57 do and make
58 have
Pronouns and possessives
59 I/me he/him
                      they/them etc.
60 my/his/their etc.
61 Whose is this? It's mine/yours/hers etc.
62 I/me/my/mine
63 myself/yourself/themselves etc.
64 -'s (Kate's camera / my brother's car etc.)
```

i۷

IF YOU ARE NOT SURE WHICH UNITS TO STUDY, USE THE STUDY GUIDE ON PAGE 271.

```
A and the
65 a/an ...
66 train(s) bus(es) (singular and plural)
67 a bottle / some water (countable/uncountable 1)
68 a cake / some cake / some cakes (countable/uncountable 2)
69 a/an and the
70 the ...
71 go to work go home go to the cinema
72 I like music
                I hate exams
73 the ... (names of places)
Determiners and pronouns
74 this/that/these/those
75 one/ones
76 some and any
77 not + any
               no
                      none
78 not + anybody/anyone/anything
                                       nobody/no-one/nothing
79 somebody/anything/nowhere etc.
80 every and all
        most
                   some
81 all
                                   no/none
82 both
            either neither
83 a lot
             much
                       many
84 (a) little
             (a) few
Adjectives and adverbs
85 old/nice/interesting etc. (adjectives)
86 quickly/badly/suddenly etc. (adverbs)
87 old/older expensive / more expensive
88 older than ... more expensive than ...
89 not as ... as
90 the oldest
                 the most expensive
91 enough
92 too
Word order
93 He speaks English very well. (word order 1)
94 always/usually/often etc. (word order 2)
95 still yet
                already
96 Give me that book!
                           Give it to me!
Conjunctions and clauses
97 and
         but or
                         so
                               because
98 When ...
99 If we go ...
                   If you see ... etc.
                  If we went ... etc.
100 If I had ...
101 a person who ... a thing that/which ... (relative clauses 1)
102 the people we met the hotel you stayed at (relative clauses 2)
```

IF YOU ARE NOT SURE WHICH UNITS TO STUDY, USE THE **STUDY GUIDE** ON PAGE 271.

```
Prepositions
103 at 8 o'clock
                   on Monday
                                   in April
104 from ... to until since
                                      for
105 before after during
                                 while
106 in at
              on (places 1)
107 in
         at
               on (places 2)
108 to
        in
               at (places 3)
109 under, behind, opposite etc.
110 up, over, through etc.
111 on at by
                         with
                                   about
112 afraid of ..., good at ... etc.
                                   of/at/for etc. (prepositions) + -ing
113 listen to ..., look at ... etc. (verb + preposition)
Phrasal verbs
114 go in, fall off, run away etc. (phrasal verbs 1)
115 put on your shoes
                       put your shoes on (phrasal verbs 2)
Appendices
Appendix 1 Active and passive 243
Appendix 2 List of irregular verbs 244
Appendix 3 Irregular verbs in groups 245
Appendix 4 Short forms (he's / I'd / don't etc.) 246
Appendix 5 Spelling 248
Appendix 6 Phrasal verbs (take off / give up etc.) 250
Appendix 7 Phrasal verbs + object (put out a fire / give up your job etc.) 251
Additional exercises 252
Study guide 271
Key to Exercises 283
Key to Additional exercises 310
Key to Study guide 313
Index 315
```



Thanks

For their help in producing this third edition of Essential Grammar in Use, I would like to thank Liz Driscoll, Jessica Roberts and Alison Sharpe. I would also like to thank the teachers and reviewers from various countries who provided me with feedback on the previous edition.

Illustrations by Kate Charlesworth, Richard Deverell, Gillian Martin, Roger Penwill, Lisa Smith, Ian West and Simon Williams

Design by Kamae Design

vii

To the student (working without a teacher)


This is a grammar book for elementary students of English. There are 115 units in the book and each unit is about a different point of English grammar. There is a list of units at the beginning of the book (*Contents*).

Do not study all the units in order from beginning to end. It is better to choose the units that you *need* to do. For example, if you have a problem with the present perfect (*I have been, he has done* etc.), study Units 15–20.

Use the *Contents* or the *Index* (at the back of the book) to find the unit (or units) that you need.




If you are not sure which units you need to study, use the *Study guide* at the back of the book.



Study guide (pages 271–282)

viii

Each unit is two pages. The information is on the left-hand page and the exercises are on the right:




Information

Exercises

Study the left-hand page (information), and then do the exercises on the right-hand page.


Use the Key to check your answers. The Key is on pages 283–309.

Study the left-hand page again if necessary.



Don't forget the seven *Appendices* at the back of the book (pages 243–251). These will give you information about active and passive forms, irregular verbs, short forms, spelling and phrasal verbs.

There are also *Additional* exercises at the back of the book (pages 252–270). There is a list of these exercises on page 252.



CD Rom

You can buy this book with or without a CD Rom. On the CD Rom there are more exercises on all the units, and these are different from the exercises in the book. There are also more than 600 test questions.



ix

To the teacher

The most important features of this book are:

- □ It is a grammar book. It does not deal with other aspects of the language.
- □ It is for elementary learners. It does not cover areas of grammar which are not normally taught at elementary level.
- □ It is a reference book with exercises. It is not a course book and is not organised progressively.
- □ It is addressed to learners and intended for self-study.

Organisation of the book

There are 115 units in the book, each one focusing on a particular area of grammar. The material is organised in grammatical categories, such as tenses, questions and articles. Units are *not* ordered according to difficulty, and should therefore be selected and used in the order appropriate for the learner(s). The book should *not* be worked through from beginning to end. The units are listed in the *Contents* and there is a comprehensive *Index* at the end of the book.

Each unit has the same format consisting of two facing pages. The grammar point is presented and explained on the left-hand page and the corresponding exercises are on the right. There are seven *Appendices* (pages 243–251) dealing with active and passive forms, irregular verbs, short forms (contractions), spelling and phrasal verbs. It might be useful for teachers to draw students' attention to these.

At the back of the book there is a set of *Additional exercises* (pages 252–270). These exercises provide 'mixed' practice bringing together grammar points from a number of different units (especially those concerning verb forms). There are 35 exercises in this section and there is a full list on page 252.

Also at the back of the book there is a *Study guide* to help students decide which units to study – see page 271.

Finally, there is a Key (pages 283–309) for students to check their answers to all the exercises in the book. An edition without the Study guide and Key is available for teachers who would prefer it for their students.

Level

The book is for elementary learners, i.e. learners with very little English, but not for complete beginners. It is intended mainly for elementary students who are beyond the early stages of a beginners' course. It could also be used by low-intermediate learners whose grammar is weaker than other aspects of their English or who have problems with particular areas of basic grammar.

The explanations are addressed to the elementary learner and are therefore as simple and as short as possible. The vocabulary used in the examples and exercises has also been restricted so that the book can be used at this level.

Using the book

The book can be used by students working alone (see *To the student*) or as supplementary course material. In either case the book can serve as an elementary grammar book.

When used as course material, the book can be used for immediate consolidation or for later revision or remedial work. It might be used by the whole class or by individual students needing extra help and practice.

X



In some cases it may be desirable to use the left-hand pages (presentation and explanation) in class, but it should be noted that these have been written for individual study and reference. In most cases, it would probably be better for teachers to present the grammar point in their preferred way with the exercises being done for homework. The left-hand page is then available for later reference by the student.

Some teachers may prefer to keep the book for revision and remedial work. In this case, individual students or groups of students can be directed to the appropriate units for self-study and practice.

CD Rom

The book is sold with or without a CD Rom. This contains further exercises on all the units in the book, as well as a bank of more than 600 test questions from which users can select to compile their own tests. The CD Rom is also available separately.

Essential Grammar in Use Third Edition

This is a new edition of *Essential Grammar in Use*. The differences between this edition and the second edition are:

- $\hfill\Box$ The book has been redesigned with new colour illustrations.
- ☐ There is one new unit (Unit 35) and some reorganisation, so that most units have different numbers from the previous edition.
- ☐ There are many (usually minor) revisions to the explanations, examples and exercises.
- □ There are two new pages of Additional exercises (pages 252–270).
- □ There is a new *Study guide* at the back of the book to help users decide which units to study.
- □ There is a new CD Rom with further exercises to accompany the book.