Introduction to Aircraft Design

JOHN P. FIELDING

College of Aeronautics, Cranfield University



PUBLISHED BY THE PRESS SYNDICATE OF THE UNIVERSITY OF CAMBRIDGE The Pitt Building, Trumpington Street, Cambridge CB2 1RP, United Kingdom

CAMBRIDGE UNIVERSITY PRESS

The Edinburgh Building, Cambridge CB2 2RU, UK www.cup.cam.ac.uk 40 West 20th Street, New York, NY 10011-4211, USA www.cup.org 10 Stamford Road, Oakleigh, Melbourne 3166, Australia Ruiz de Alarcón 13, 28014 Madrid, Spain

© Cambridge University Press 1999

This book is in copyright. Subject to statutory exception and to the provisions of relevant collective licensing agreements, no reproduction of any part may take place without the written permission of Cambridge University Press.

First published 1999

Printed in the United Kingdom at the University Press, Cambridge

Typeset in TIMES [KT]

A catalogue record for this book is available from the British Library

Library of Congress Cataloguing in Publication data

Fielding, John, P. 1945– Introduction to aircraft design / John P. Fielding.
p. cm. – (Cambridge aerospace series : 11)
ISBN 0 521 44319 9 (hc.)
1. Airplanes–Design and construction. I. Title. II. Series.
TL671.2.F46 1999
629.134'1–dc21 98-39489 CIP

ISBN 0 521 44319 9 hardback ISBN 0 521 65722 9 paperback

Contents

	Pre	face	xi	
	Ack	nowledgements	xiii	
1	Introduction			
	1.1	Why another aircraft design book?	1	
	1.2	Topics	2	
	1.3	The design process	2	
2	Wh	y should we design a new aircraft?	7	
	2.1	Market surveys	7	
	2.2	Operator-derived specifications	11	
	2.3	Specification for a close air support aircraft	12	
	2.4	Airline specification for a 150-seat airliner	13	
3	Wh	y is it that shape? – Civil aircraft	19	
	3.1	Background	19	
	3.2	Civil aircraft types	24	
4	Wh	y is it that shape? – Other types	37	
	4.1		37	
	4.2	Rotorcraft and V/STOL aircraft	50	
5	What's under the skin? – Structure and propulsion			
-	5.1	General	55	
	5.2	The structure	55	
	5.3	Propulsion – the primary power system	63	
6	What's under the skin? – Airframe systems			
	6.1	Secondary power systems	73	
	6.2	The fuel system	80	
	6.3	Furnishings	82	
	6.4	Safety installations	83	
	6.5	Landing gear installations	84	

7	Wha	t's under the skin? – Avionics, flight control and weapon	89
	syste	ems	
	7.1	Avionic systems	89
	7.2	Flight control systems	96
	7.3	Weapon systems	100
8	Why do aircraft cost so much?		
	8.1	General	109
	8.2	Acquisition costs (the costs of buying or acquiring the aircraft)	109
	8.3	Civil aircraft operating costs	115
	8.4	Military aircraft life-cycle costs	116
	8.5	The costs of reliability and maintainability	118
9		t help can I get? – Bibliography and computer-aided	129
	desig		
	9.1	Aircraft design bibliography	129
	9.2	Relevant data sheets	131
	9.3	Computer design tools	135
	9.4	The integration of computer tools as part of concurrent engineering	140
	9.5	Classic computer-aided design systems	141
10	The shape of things to come – Should the project continue?		149
	10.1	Introduction	149
	10.2	1 0	149
	10.3	1	150
	10.4		151
	10.5	Example of a conceptual aircraft design definition description – The Cranfield A–90	153
	10.6	Progress of the $A-90$ project beyond the conceptual	161
	1010	design stage	101
11	Wha	t can go wrong? – Some lessons from past aircraft	163
		ects, and a glimpse into the future	
		Introduction	163
	11.2	Aircraft that suffered from requirements that were too restrictive, too ambitious or were changed during	163
		development	
	11.3	Projects that were overtaken by events	167
	11.4	A step too far or too soon?	171
	11.5	Some challenging future projects	174
	11.6	Conclusions	177
		endix A – Useful aircraft design data	179
	A1	Introduction	179

A2	US/UK nomenclature	179
A2 A3		
	UK and US/SI conversion tables and airspeed charts	180
A4	Aircraft leading data tables	183
A5	···· F ··· ····	196
A6	Aerodynamic data	213
A7		220
A8	88.	222
A9	Aircraft interior data	223
A10	Aircraft weapons	238
	bendix B – A–90 parametric study. Example – the A-90	243
	-seat airliner	
B1	Introduction	243
B2	8	243
B3	Take-off field length	245
B4	Second segment climb	246
B5	Missed approach	247
B6	Cruise performance	248
B7	Ceiling with one engine inoperative	252
B8	Arrival at the match point	253
4	andix C The prediction of eigeneity reliability and	255
	endix C – The prediction of aircraft reliability and ntainability targets	233
C1	Introduction	255
C2	Commercial aircraft dispatch reliability prediction	255
C2	commercial alteratt dispaten renability prediction	233
References		
Index		

Introduction

1

1.1 Why another aircraft design book?

Aircraft design is a complex and fascinating business and many books have been written about it. The very complexity and dynamic nature of the subject means that no one book can do it justice.

This book, therefore, will primarily act as an introduction to the whole field of aircraft design leading towards the subjects summarized in Fig. 1.1. It will not attempt to duplicate material found in existing design books, but will give information about the whole aircraft design environment together with descriptions of aircraft and component design. It also presents otherwise unpublished data and design methods that are suitable for aircraft conceptual, preliminary and detail design activities.

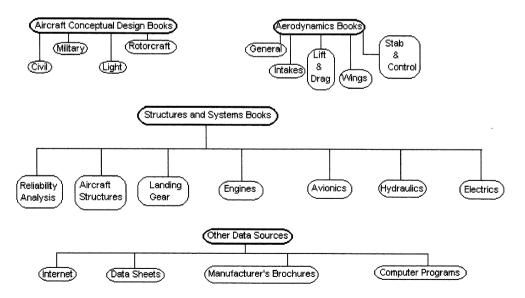


Fig. 1.1 Aircraft design data sources.

1.2 Topics

The following chapters are arranged as a series of questions about aircraft design, the answers to which give largely descriptive overviews of all aspects of aircraft design. This will provide an introduction into the conflicting requirements of aircraft design specialists in a design team, with a view to improving understanding, and the integration of a sound overall design.

The book is divided into chapters which answer a number of significant design questions.

The question 'why design a new aircraft?' is answered in Chapter 2 which shows the derivation of aircraft requirements for civil and military aircraft from market surveys, and gives examples of operator-derived specifications.

Chapters 3 and 4 answer the question 'why is it that shape?' with an initial discussion of aircraft wing and tail shapes, followed by descriptions of the configurations of a wide range of civil and military aircraft types.

The question 'what's under the skin?' is answered in Chapters 5, 6 and 7, which deal with structures and propulsion, airframe systems, avionics, flight controls and weapons, respectively. These chapters describe the interiors of aircraft, ranging from structures to weapon systems via airframe systems, avionic systems and landing gears.

In Chapter 8 the crucial areas of acquisition and operating costs are discussed and some prediction methods are described and the importance of good reliability and maintainability are stressed in order to answer the question, 'why do aircraft cost so much.'

The answer to the question 'what help can I get?' is provided in Chapter 9 which contains a bibliography of the most important current aircraft design books. It is followed by a description of some of the computer design analysis and computer-aided design (CAD) tools that are available. A summary of relevant data sheets is also given.

Chapter 10 draws together the information produced at the end of the conceptual stage and leads on to the preliminary and detail design stages in order to explain 'what happens next'. The question 'what can go wrong' is answered in Chapter 11 in which many unsuccessful or partially successful projects are examined and conclusions drawn from them.

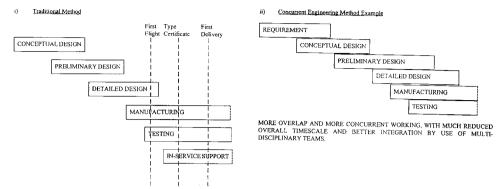
The aircraft designer is bedeviled by lack of design data. Appendix A pulls together information that is not generally available, and includes simple aerodynamic and structural design formulae. It also provides a US/British translation list for aeronautical terms.

Appendix B presents a parametric study design example which describes the author's parametric study of a 500-seat transport aircraft. Appendix C considers reliability and maintainability targets by discussing targets for civil and military aircraft and describing a method to be used for the prediction of dispatch reliability.

1.3 The design process

There are a number of generally accepted stages in the design, development, manufacture and operation of aircraft, each with associated design methods and data requirements. These are shown schematically in Fig. 1.2, which also shows how the modern practice of concurrent engineering has reduced the overall timescale from conception to service.

Figure 1.3 gives some idea of how a designer's prejudice may affect his or her design to the detriment of others. It is an exaggeration, but not much of an exaggeration!!



→ TIME

Fig. 1.2 Comparison of traditional and concurrent design approaches.

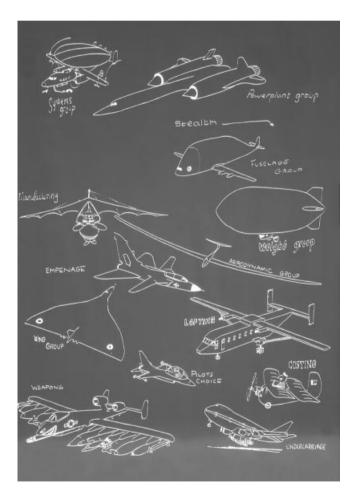


Fig. 1.3 Different specialist's views of an ideal aircraft.

The most crucial stage of any design process is to arrive at the correct set of requirements for the aircraft. These are summarized in design specifications for the particular aircraft type. Typical examples of design specifications are shown in Chapter 2. They are augmented by a large number of airworthiness requirements for civil aircraft or Defence Standards for military aircraft. These are distillations of decades of successful (and unsuccessful!) design, manufacturing and operational experience. Fig. 1.4, adapted from Haberland *et al.* [1], shows a very helpful illustration of what may happen after the issue of the design specifications, and illustrates the iterative design process that is not apparent in the simplified illustration in Fig. 1.2.

A converging iterative spiral of design stages, ending in the detail design, and ultimately manufacture and operation of the aircraft can be seen in Fig. 1.4.

It is a truism that 99% of the decisions which affect aircraft success are made on 1% of the facts available during the conceptual design phase. Very coarse methods have to be used which are then refined by progressively more accurate methods as the design evolves. This is true if the spiral is convergent, but there are occasions where the spiral is divergent and the design must be abandoned, and started again, unless significant modifications are made to the design.

Figure 1.5 shows the author's usual design procedure for conceptual design and the start of preliminary design process.

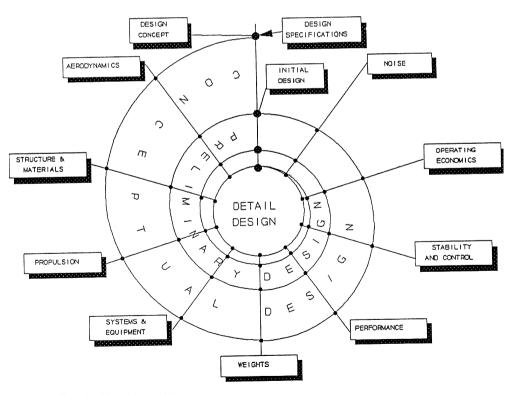


Fig. 1.4 The design spiral.

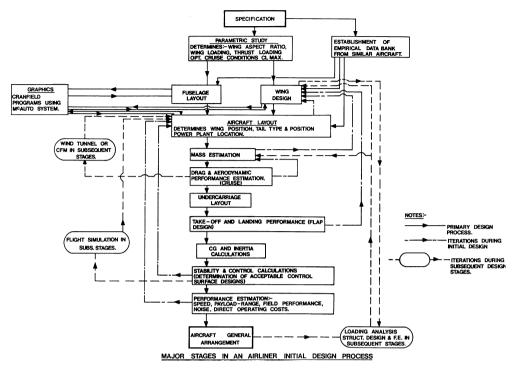


Fig. 1.5 Major stages in an airliner initial design process.